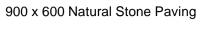
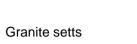
SurfaceTreatment



Tarmacadam Road Surface







PLOT 1

Shingle Rolled in Tar

Boundaries

New Walls and Piers New Timber am High Post and Rail Fence New 1.8m High Close Boarded Fence New 350mm Post and Rail Fence New 900mm High Railings Boundary Plot Outline Edge of Road Edge of Paths and Patios

Plot Facilities

1100 Litre Euro Bin

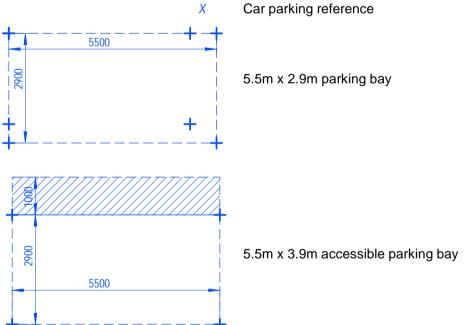
Standard type wheelie bin

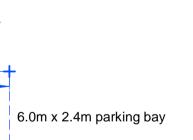
Principle entrance point Building access points Plot Reference

External Furniture

External bollard lighting on daylight sensor control

Parking Facilities





Soft Landscape Legend

Areas of grass

Areas of planting

Water

0

 \bigcirc

_

Existing tree/planting to remain

Existing tree/planting to be removed

Existing planting to remain

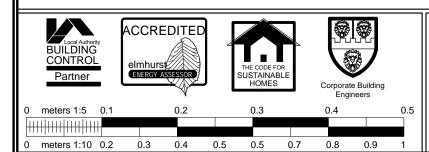
New trees (type and size to be specified by Landscape Designer upon an approval)

New heavy areas of planting to Landscape Designer's details (upon an approval)

New shrubs and planting (type and size to be specified by Landscape Designer upon an approval)

Bedding plants to Landscape designer's details





This drawing and design remain the property
of BRD TECH LTD and should not be reproduced28/07/1
08/08/1
16/08/1or altered in any way without their consent.16/08/1 All dimensions, levels and information indicated of any work on site. Any discrepancies are to be reported to BRD Tech Limited directly.

∥RE\

EVISIONS		
7/11	Α	Property boundaries and Landscaping amended
8/11	В	Parking bays adjusted
8/11	С	Plot Label Text size increased, Plot 3 Garage Gate removed

